# Euroc@nsult

# Market Intelligence Services 2024









Government

**Satcom** 

**Space** 

EO

#### **GOVERNMENT SPACE**



Government Space Programs



Space Defense and Security

#### **SATELLITE COMMUNICATIONS**



Satellite Connectivity and Video Market



FSS Capacity Pricing Trends



Prospects for Maritime Satellite Communications



FSS Operators: Benchmarks and Performance Review



Prospects for Direct to Handheld and IoT Markets



Prospects for In-Flight Entertainment & Connectivity



**NGSO Tracker** 



Optical Communications Market



High Throughput Satellites

#### **SPACE INDUSTRY**



Satellites to be Built and Launched



Space Market Monitoring



Prospects for the Small Satellite Market



**Ground Segment Market Prospects** 



The Space Economy Report



Financing & Transactions Database



Space Logistics Markets



Space Situational Awareness



Software Defined Satellites

#### **EARTH OBSERVATION**



Earth Observation Data & Services Market



Earth Observation Satellite Systems

# GOVERNMENT SPACE



Gain comprehensive insights into the government space sector worldwide including a detailed analysis of all national space investments, and the dynamic landscape of defense intelligence, including its diverse applications.



**Government Space** Programs

Classic: 8,000 €,

Premium: 10,000 €



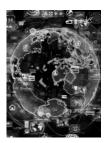
Space Defense and Security

Classic: 8,000 €, Premium: 10,000 €

#### EARTH OBSERVATION



Uncover the dynamic Earth Observation ecosystem through our market intelligence reports, gaining insights into the data and services market, as well as a comprehensive understanding of Earth Observation manufacturing and launch markets.



Earth Observation Data & Services Market





**Earth Observation** Satellite Systems

Market Insights: 3,000 €

# SATELLITE COMMUNICATIONS



Offering both a qualitative and quantitative perspective, our Satellite Communications (Satcom) market intelligence programs cover a wide range of topics that are key to understanding the current market environment but also where the market is headed in coming years.



Satellite Connectivity and Video Market



Prospects for Maritime Satellite Communications



Prospects for Direct to Handheld and IoT Markets

Classic: 8,000 €, Premium: 10,000 €







**FSS Capacity Pricing Trends** 



High Throughput Satellites



Prospects for In-Flight **Entertainment &** Connectivity

Classic: 6,000 €, Premium: **8,500 €** 





Classic: 6,000 €, Premium: **8,500 €** 



**Optical** Communications Market



**FSS Operators:** Benchmarks and Performance Review



**NGSO Tracker** 

Classic: 6,000 €, Premium: 8,500 € Classic: **6,000 €**, Premium: 8,500 €

Market Insights: 3,000 €


# SPACE INDUSTRY




Explore the vast expanse of the space industry through our comprehensive reports, covering critical topics such as satellite manufacturing, launches, the global space economy, space logistics, ground segment technologies, and related subjects, providing valuable insights into these dynamic segments.



Satellites to be Built and Launched



Space Market Monitoring



The Space Economy Report

Classic: 8,000 €, Premium: 10,000 €









**Markets** 



**Ground Segment Market Prospects** 

Classic: **6,000 €**,

Premium: **8,500 €** 



**Space Situational Awareness** 



Market



Financing & **Transactions Database** 



Software Defined Satellites

Market Insights: 3,000 €

Classic: **6,000 €**, Premium: 8,500 €

Market Insights: 3,000 €

Market Insights: 3,000 €

#### Licences

#### REPORT VERSIONS

Regarding the content, the reports are available in two versions.

#### **CLASSIC**

In depth qualitative analysis of the market including drivers, challenges, trends, main players, regional and applications breakdown accompanied with comprehensive data (forecasts for the next decade and historical figures) supported by graphs and tables for easy and straightaway interpretation.

#### **PREMIUM**

Includes all the Classic content plus extended features which can include additional datasets, regular updates to the data, extra content offering a deeper analysis of related market segments.

#### **TYPE OF LICENSES**

In relation to the use of the reports, the following licenses are available

#### TEAM LICENSE

Meant for one team or department within the same company.

# ADDITIONAL TEAM LICENSE

Along with a Team License, an additional license allows one extra team or department to use the report files.

# CORPORATE LICENSE

Allows using the report throughout the company for an unlimited number of teams and departments (only internal employees).

Visit our digital platform to review the specific contents of the Classic and Premium versions of each report.

Contact us at <a href="mailto:reports@euroconsult-ec.com">reports@euroconsult-ec.com</a> for more information.

## Subscription Plan

A subscription plan allows the purchase of multiple reports as a package, benefiting from a discounted price, among other perks. Plans are fully flexible and can be customized for the number of reports, the type of license (Team or Corporate) and the report's version (Premium or Classic). A few sample plans are presented below. Contact us to discuss your needs and build your own subscription plan.

Plan 1 Selection of 5 reports

# **TEAM LICENSE** Classic Premium € 30,000 € 38,000



Plan 2 Selection of 10 reports

TEAM LICENSE	
Classic <b>€ 55,000</b>	Premium <b>€ 70,000</b>

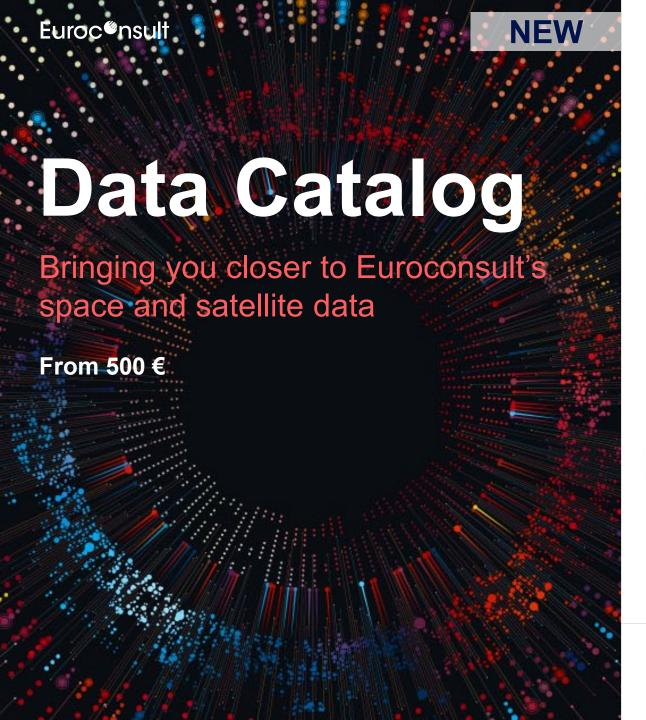


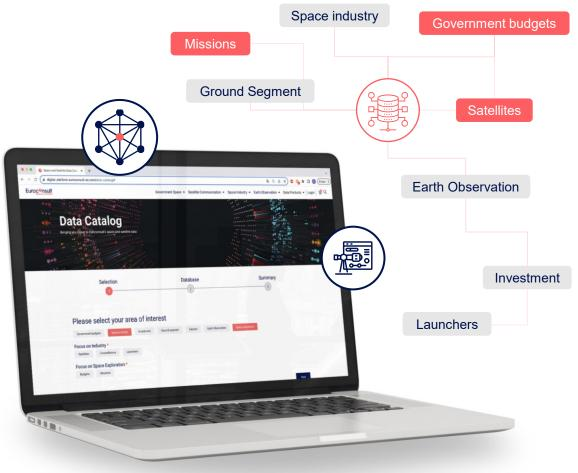
Plan 3 All reports (~16)





Contact us at reports@euroconsult-ec.com for more information.





The online data catalog offers a **brand-new developed proprietary relational database and forecast models** covering information on all aspects of the satellite value chain, from government budgets, satellite manufacturing, and launch, to satellite operation and services.





The ecosystem database consolidates **company information on all space actors or companies in the sector.** The stakeholders are classified into nine segments of the value chain.

# Data behind the Graphs

Next level user experience

1,000 €



The data behind the graph feature allows you to choose a "super user" within your organization who will have access to all the data used to build each graph of a selected report.

**Exclusive**, **interactive**, **downloadable**, this new way to navigate our reports will offer you a next level user experience.

